## olimpic range automatic edge banders for the furniture industry

edge banders, sizing edge banders







SCM GROUP SPA via Casale 450 - 47826 Villa Verucchio, Rimini - Italy tel. +39 0541 674111 - fax +39 0541 674274 scm@scmgroup.com www.scmwood.com







## **OLIMPIC** YESTERDAY, TODAY, TOMORROW



## **FOREVER BY YOUR SIDE**



EDGE BANDING, WHERE IT ALL STARTED: PROFESSIONAL, RELIABLE, **AFFORDABLE** 

## **SIMPLE**



**Maximum ease** of use with all HMIs. **Maestro active edge,** an expert operator for optimal production.

### **SMART**



Use of **EVA** and polyurethane glue, quick and easy glue change thanks to **SGP** glue

**Cutting and radius performed in a single operation** automatically and without errors with the double-blade system of the K-2 end cutting unit.

A single operator needed to manage the entire edging process thanks to the panel return devices.

## **VERSATILITY**



Trimming of **different edge thicknesses** with simple and fast set-up thanks to the multiprofile tools.

**Productivity** with rounding and trimming in a single operation thanks to the Round X rounding unit.

Panel processing with hinge holes coming from the nesting cycle.

## **TOP QUALITY**



**Perfect junction line** with an excellent premilling of the panel and optimal glue spreading.

Cleaning and quality of the panel obtained with the use of specific liquids in combination with brushes and glue scraper.

"Zero" joint line and and gluing without glue thanks to AirFusion+ E technology.

## **AUTOMATIC**



Fast changeover between two different edges with radius, thin and solid, automatically carried out by multiedge units with NC axes.

**Automatic glue dosing** with NC axis at the machining changeover, available with SGP glue pot.

## **DURABILITY**




**Durable over time** thanks to consolidated and reliable technical solutions such as prismatic guides, large tracks and vibration-free structure.

## **OVERVIEW OF TECHNICAL FEATURES**

TECHNOLOGICAL ADVANTAGES

## **HP** version



## **OVERVIEW OF TECHNICAL FEATURES**

TECHNOLOGICAL ADVANTAGES



**R-K trimming unit:** rapid machining changeover between thin, thick and solid wood edges.



**ROUND X** 2-motor rounding unit: excellent quality of the panel with simultaneous rounding and trimming of the edge.



RC-N glue scraping unit: It eliminates any excess of glue in the joint between panel and edge.



RAS/K edge scraping unit: it eliminates the notches left by the tools on the plastic edges



olimpic k 560

K/SEL end cutting unit: optimal panel finishing thanks to the blade tilting.



HMI Startouch: a "touch" to use the

machine.

RT-V premilling unit: a perfect joint line.



QMS-P premelting device: the best quality of glue available.



Extraordinary level of

finishing quality with AirFusion<sup>†</sup>

Perfect junction line and use of EVA and PUR glue thanks to



## **OVERVIEW OF TECHNICAL FEATURES**

TECHNOLOGICAL ADVANTAGES

## **HP** version



## **OVERVIEW OF TECHNICAL FEATURES**

TECHNOLOGICAL ADVANTAGES



unit: rounding of

corners on straight and shaped panels.

homogeneous

application of the

unit: a perfect edge joint line.

RAS-V edge scraping unit:

perfect radius on plastic

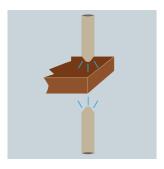
## **OVERVIEW OF TECHNICAL FEATURES**

TECHNOLOGICAL ADVANTAGES



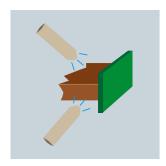
## LIQUIDS FOR PANEL FINISHING

## olimpic range automatic edge banders



#### **AAR Anti-adhesive device**


It prevents the glue residue from adhering to the panels



## Spray-mist device for the glue cooling

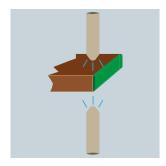
It cools the glue improving the finish of the panel and prevents the glue from sticking to the tools





## Nebulizing device for delicate edges

It facilitates machining of panels with delicate edges or with protective films



SAVENERGY

## Nebulizing device for edge finishing

It facilitates the finish of plastic edge and brights the colours along with the brushing unit



### **ENERGY ONLY WHEN NEEDED**

Sav€nergy allows the operation of the devices only when really necessary. The machine automatically enters stand-by mode when there are no panels to be machined.



#### PERFECT JUNCTION LINE

A perfect surface for the gluing of the edge thanks to 2 large diameter diamond tools (100 mm) and the opposite rotation of 2 high frequency motors. Optimized tool consumption with position adjustment of cutting.







RT-V1





16 **(2scm** 17

## **WORKING UNITS**GLUING UNITS


## olimpic range automatic edge banders

#### ALL YOU NEED FOR HIGH QUALITY EDGEBANDING

A complete range of advanced technological solutions.

#### **QMS-P PREMELTING SYSTEM**

The best glue quality available at any time, thanks to the premelting device for EVA glue ensuring that "freshly" melted glue is always on hand inside the glue pot.





#### **SGP GLUE POT (SMART GLUE POT)**

Perfect glue line thanks to a precise adjustment of the glue dosing and to the spreading roller with a special knurling with variable pitch. The use of EVA and Polyurethane glue is made possible by the antiadherent plasma treatment and a fast and simple glue changeover. Automatic adjustment of the glue dosing with NC axis (opt.)







#### AIRFUSION⁺ E DEVICE

"Zero" glue line obtained with the Airfusion\*, technology that allows edgebanding without glue, thus ensuring that the joint between the edge and the panel is invisible.



k 560

VC - S4.1



**4**scm 19



### SGP-E glue pot:

### Versatility and quality at your fingertips

Always the best joint line thanks to a precise glue dosage and a homogeneous glue application. No compromise with the use of EVA and PU glue thanks to a simple and quick glue changeover.











## WORKING UNITS CUTTING UNITS

olimpic range automatic edge banders

For a perfect cut of the excess edge on the front and rear side of the panel, always guaranteed by a precise and reliable kinematics in all working conditions.



#### K/SEL

High finishing quality thanks to the tilting of the blades and the sliding on blacklash-free prismatic guides.






#### K-1

Double blade unit with independent copying devices.



#### K-2 RADIUS: CUT AND RADIUS IN A SINGLE OPERATION

The cut with radius of the thick edge is automatically carried out without errors thanks to a special double-blade system.







## WORKING UNITS TRIMMING UNITS




For trimming the excess edge in the upper and lower sides of the panel with a fast and simple machining changeover between thin, thick and solid wood edges.



#### R-K

Manual or automatic set up for machining changeover. Vertical and frontal rotating copying devices.

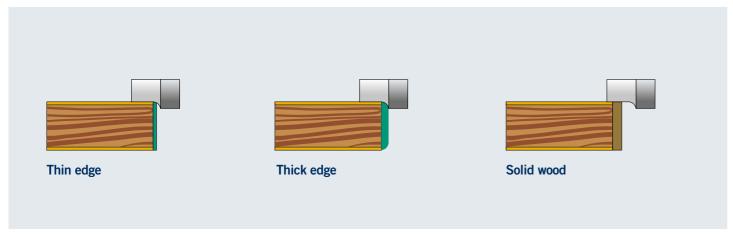


### R-HP Multiedge 2R

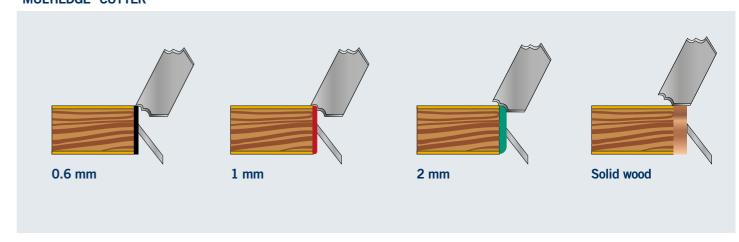
Fast machining changeover between two different rounded edges, thin and solid wood edges, automatically carried out by 4 NC axes.

Available on hp versions

#### "COMBI" CUTTER



### "MULTIEDGE" CUTTER



## **WORKING UNITS**ROUNDING UNITS


olimpic range
automatic edge banders

For the automatic finishing of corners of straight and shaped panels.

#### **ROUND 1:**

Rounding of front and rear angle on straight, chamfered and post-formed panels. The operation is automatically carried out by the unit without requiring further machining.

Automatic set-up with NC axis for machining different edge thicknesses. Available only on HP versions.







#### **ROUND X: PRODUCTIVITY AND QUALITY WITH 2-MOTOR TECHNOLOGY**

The features of the unit allow the double function of trimming and rounding of the edge at the same time. The two operations, in a single unit, require less space and, together with the distance between panels of only 600 mm, give a reduction in time for the machining of panels. Automatic set-up with NC axes for machining different edge thicknesses. Available only on HP versions.







## WORKING UNITS EDGE SCRAPING UNITS



Perfect radius on plastic edges thanks to the complete elimination of the marks left from the tools during trimming operations.










### RAS-HP Multiedge 2R: 2 different radii on plastic edges

Processing of two different radii with 4-axis NC adjustment.



Available on HP versions



## WORKING UNITS GLUE SCRAPING UNITS

PERFECT JOINT LINE

It eliminates any excess of glue in the joint between panel and edge.



RC-M k 230



**RC-N**Nesting machining.

## WORKING UNITS BRUSHING UNITS

For the cleaning and brightening of the edge.



SP-M










olimpic range automatic edge banders

## **DEVICES**


## PANEL RETURN DEVICE







For an easy introduction of the panel into the machine.



#### **Nesting copying devices**

Optimal finish of panels with holes for hardware on the upper side thanks to the 3 rotating support points. Available for trimming and edge scraping units.



Easy size

Infeed guide with NC adjustment of the material removing by the premilling unit.



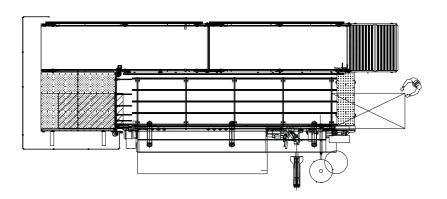
Panel spacer device





#### **FASTBACK 21**

Device for the return of the panel to the operator allowing an increase in daily productivity with a single operator in a simple and reliable way, by means of the automatic return of the panel to the loading area of the edge bander.



TECHNICAL DAT	Ä					
	LENGTHWIS	SE FEEDING	CROSSWIS	E FEEDING		
	Minimum length	Maximum length	Minimum width	Maximum width	Panel thickness	Maximum pane weight
olimpic k 360	250 mm	2100 mm	200 mm	800 mm	8 - 60 mm	40 Kg
olimpic k 560	140 mm	2100 mm	120 mm	800 mm	8 - 60 mm	40 Kg

## olimpic range

automatic edge banders

## Maestro Digital Systems

SMART SOFTWARE AND DIGITAL SERVICES TO ENHANCE PRODUCTIVITY OF WOODWORKING AND FURNITURE INDUSTRIES.

SCM accompanies woodworking companies throughout their whole process combining machines with matching software solutions and digital services, with a constant strive to enhance company productivity.

The software solutions powered by SCM are developed to optimize machine usage as well as the entire process, providing integration with the different software existing in the company.





## Maestro edge

### PROGRAMMING THE EDGE BANDER DIRECTLY FROM THE OFFICE

With the same interface of Maestro active edge, the office software Maestro edge

- edit machine programs directly from the office
- recall, view and modify existing programs in the machine

#### **FUNCTIONS**

- Display of all the information present in Maestro active edge
- Receipt of machine production reports generated by the Maestro active edge
- Remote programming with creation of new edges and tools

## Maestro active edge

## A REVOLUTIONARY APPROACH TO INTERACT WITH YOUR SCM MACHINE

#### **FULL CONTROL OF PRODUCTION PERFORMANCES**

The creation of customizable reports by operator, shift, program, forecast period (and much more) allows to monitor, optimize and improve the production performance.

#### FULL MACHINE AWARENESS AND KNOWLEDGE MANAGEMENT SYSTEM

Maestro active allows to record the times related to setup, maintenance, training and other events, tracing all the activities in a database. The operator's know-how is also stored and made available to other people inside the organization thanks to the possibility to comment and document all production events or notifications.

### ORGANIZE YOUR PRODUCTION

Maestro active facilitates the ability to create different users with different roles and authorizations (e.g.: operator, maintainer, administrator, ...). Any user can only execute the functions whose permissions have been assigned to him. It is also possible to define the work shifts on the machine and then detect activities, productivity and events that occurred in each shift.

**L**scm 37

## A WORLD OF SERVICES FOR GREATER EFFICIENCY

### Maestro connect

#### CONNECT YOUR MACHINE AND GAIN ACCESS TO A WORLD OF SERVICES

Connecting your machine through IoT technology, Maestro Connect will let you subscribe a program of fast-evolving services. You will access a wide range of benefits that even go beyond the machine experience and will support and assist you through the whole life-cycle of your machine.

#### FASTER SERVICE INTERVENTION AND PROBLEM RESOLUTION

Maestro Connect provides real time data and Health Records of the Machine also to SCM Service drastically reducing its troubleshooting time.

## **DIGITAL SERVICES**

#### **SMART MAINTENANCE:** DOWN TIME REDUCTION

Maestro Connect reduces maintenance downtime thanks to:

- Automatic maintenance notifications and scheduling, to prevent failures and work in the best conditions of use
- Direct connection to SCM Service thanks to an automatic ticket opening function

#### **SMART MACHINE:** ANYTIME, ANYWHERE AWARENESS

Connecting your SCM machine also means having your machine always at hand.

Immediate instant notifications in case of alarms or downtimes allow customers to immediately take an action thus optimizing his productivity.

#### **SMART MANAGEMENT:** PRODUCTION PERFORMANCE OPTIMIZATION

Reports and KPIs allow further analysis thus increasing Customer Knowledge about his performance and results.

#### **SMART PARTS:** FAST PARTS REPLENISHMENT

Repairs are scheduled proactively since the system provides Spare Parts suggestions and a direct Integration with Smart Parts e-shop.

### SMART LEARNING: EXECUTE WORK AND RECEIVE PROBLEM SOLVING SUPPORT

Maestro connect provides an intuitive Problem Solving Management System to help the operator to self solve any issue...

#### **SMARTECH:** FASTER AUGMENTED SUPPORT

Maestro connect allows augmented reality support by means of Smartech: the head-wearable computers with wireless connectivity that will bring the interaction between customer and SCM service to a higher level.

### **SMART WARRANTY:** YOUR MACHINE ALWAYS IN PERFECT CONDITIONS

Together with scheduled maintenance contracts, you can take care of your asset by doubling the warranty from 1 year to 2 years\* for complete peace of mind!

\* Please read the complete contract to understand terms and conditions.

## olimpic range



#### JUST A "TOUCH" TO USE THE MACHINE

Intuitive and easy to use thanks to its customized graphics and one touch mode

- Startouch display 12"
- Touch 7 display 7"

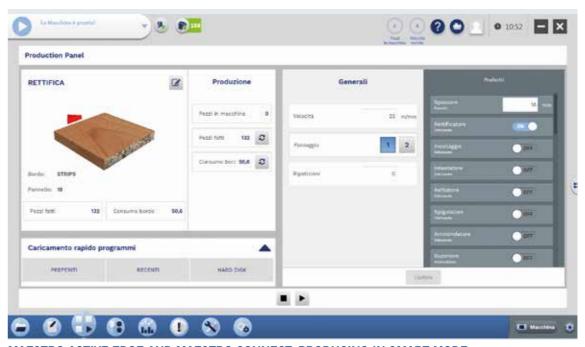




"ORION ONE PLUS" CONTROL: SIMPLE AND INTUITIVE

The control with its buttons and customised graphics allows an easy and error-free machining.





### MAESTRO ACTIVE EDGE AND MAESTRO CONNECT: PRODUCING IN SMART MODE

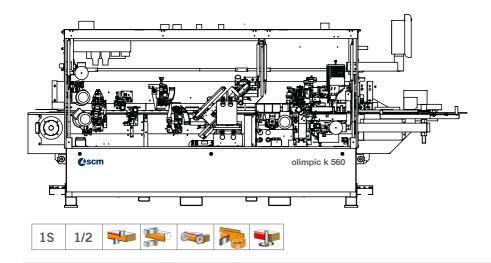
Operator interface with immediate and intuitive panel programming thanks to the adaptive 3D design of the processing with real time preview. Machine connection to a world of services (opt. only for HP versions)



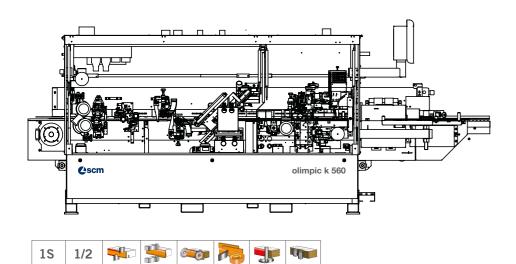


## **COMPOSITIONS** OLIMPIC K 560





olimpic k 560 E

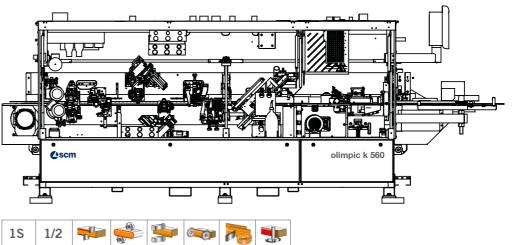


olimpic k 560 T-E

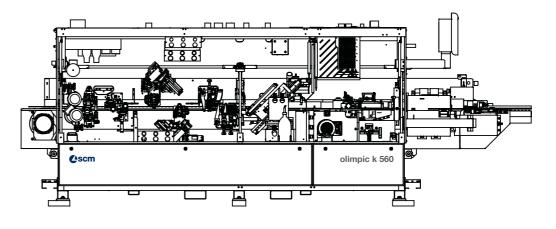
#### Optional units for olimpic k 560



TECHNICAL DATA		E	T-E	ER2	T-ER2	HP T-ER2
Feed speed	m/min			12 - 18		
Panel thickness	mm			8 - 60		
Min. panel width	mm			95 (60)		
Edge thickness	mm	0,4 - 6 (12)	0,4 - 6 (12)	0,4 - 6 (12)	0,4 - 6 (12)	0,4 - 8 (12)
Compressed air	bar			6		
Machine width	mm	3979	4163	4579	4764	4764
Approx. weight	Kg	1250	1400	1620	1750	1840

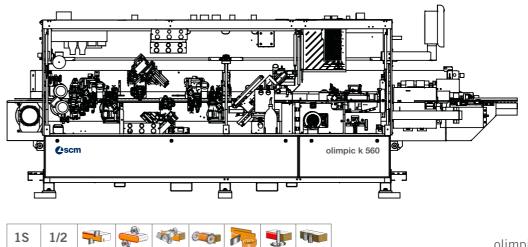


olimpic k 560 ER2





olimpic k 560 T-ER2

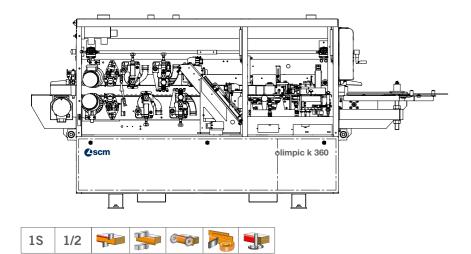


olimpic k 560 HP T-ER2

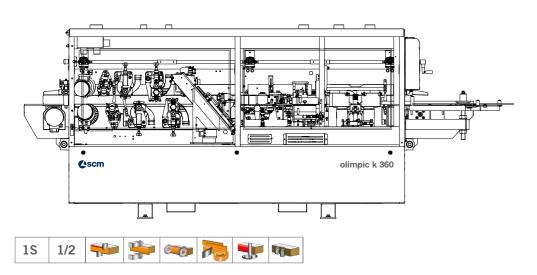


## **COMPOSITIONS**OLIMPIC K 360





olimpic k 360 E

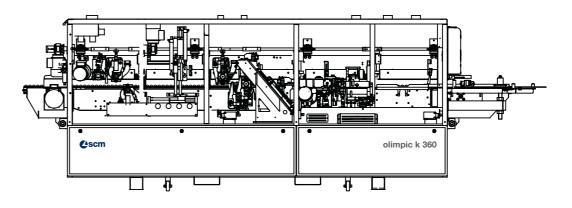


olimpic k 360 T-E

#### Optional units for olimpic k 360

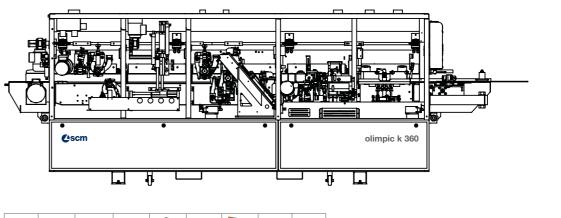


TECHNICAL DATA		E	T-E	ER1	T-ER1	HP T-ER1
Feed speed	m/min			11		
Panel thickness	mm			8 - 60		
Min. panel width	mm			90		
Edge thickness	mm			0,4 - 6		
Compressed air	bar			6		
Machine width	mm	3206	3774	4109	4109	4468
Approx. weight	Kg	725	885	1170	1200	1300



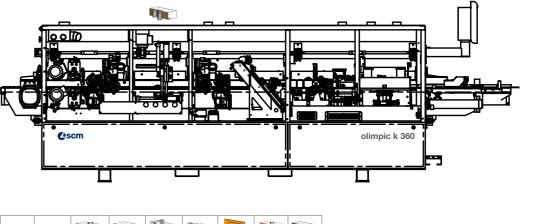


olimpic k 360 ER1





olimpic k 360 T-ER1



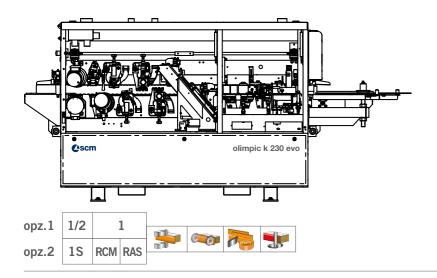
		18	1/2	7			00			
--	--	----	-----	---	--	--	----	--	--	--

olimpic k 360 HP T-ER1

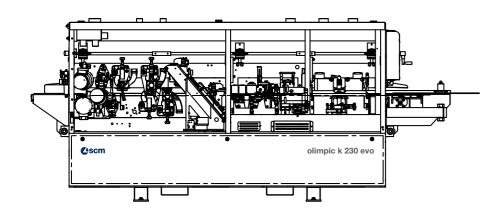


## **COMPOSITIONS** OLIMPIC K 230 EVO





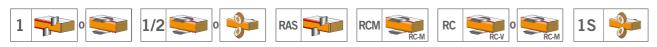
olimpic k 230 evo A



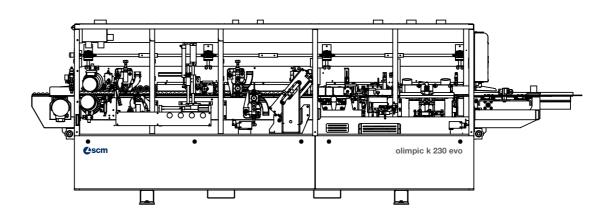


olimpic k 230 evo T

#### Optional units for olimpic k 230 evo



TECHNICAL DATA		A	T	T-ER1
Feed speed	m/min		9	
Panel thickness	mm		8 - 60	
Min. panel width	mm		90	
Edge thickness	mm		0,4-3	
Compressed air	bar		6	
Machine width	mm	3157	3723	4457
Approx. weight	Kg	660	830	1340



15 RC
-------

olimpic k 230 evo T-ER1

Maximum noise levels measured according to the operating conditions established by EN ISO 18217:2015

	olimpic k 230 evo	olimpic k 360	olimpic k 560
Acoustic pressure in process (measured according to EN ISO 11202-2010, uncertainty K≤4 dB)	$83 \text{ dbA}$ uncertainty K $\leq$ 4 dB	$83 \text{ dbA}$ uncertainty K $\leq$ 4 dB	$84 \text{ dbA}$ uncertainty K $\leq$ 4 dB
Acoustic power in process (measured according to ISO 3746-2010, uncertainty K $\leq$ 4 dB)	$98 \text{ dbA}$ uncertainty K $\leq 4 \text{ dB}$	$98 \text{ dbA}$ uncertainty K $\leq$ 4 dB	$99 \text{ dbA}$ uncertainty K $\leq$ 4 dB

Even if there is a correlation between above mentioned "conventional" noise emission values and average levels of personal exposure over eight hours of operators, these last also depend on the real operating conditions, duration of exposure, acoustic conditions of the working environment and presence of further noise sources, this means the number of machines and other adjacent processes.

COMPANY WITH
QUALITY SYSTEM
CERTIFIED BY DNV GL
= ISO 9001=

The technical data can vary according to the requested machine composition. In this catalogue, machines are shown with options. The company reserves the right to modify technical specifications without prior notice; the modifications do not influence the safety foreseen by the EC Norms.



# PROMPT AND EXPERT TECHNICAL SUPPORT THROUGH A NETWORK OF 1000 TECHNICIANS AND AN INVENTORY OF 36,000 SPARE PARTS.

HIGHLY SPECIALISED TECHNICIANS, EFFICIENT MANAGEMENT AND 6 SPARE PARTS BRANCHES AROUND THE WORLD GUARANTEE A CLOSE, SAFE AND EFFECTIVE TECHNICAL SUPPORT.

### **SERVICE**

SCM provides a service that goes beyond the purchase, to guarantee the long term performance of your technological production system and peace of mind for your business.

#### A COMPLETE RANGE OF AFTER-SALES SERVICES

- installation and start-up of machines, cells, lines and systems
- tailored training programs
- telephone support to reduce times and costs when machines are not working
- preventive maintenance programs to guarantee long term performance
- complete renovation of machines and plants to renew the added value of the investments
- custom upgrading to update machines and plants and meet new production requirements

#### **SPARE PARTS**

SCM Group can count on 140 spare parts professionals worldwide to meet any request with real time shipments.



#### 36,000 SPARE PARTS

Our spare parts inventory, with a value of 12 million euros, covers every single machine



#### SPARE PARTS GUARANTEED

We guarantee also hard to find parts, with 3,5 million euros invested in "critical" spare parts



#### IMMEDIATE AVAILABILITY

Over 90% of orders received are carried out the same day thanks to the huge inventory available.



#### **6 BRANCHES AROUND THE WORLD**

The spare parts service can count on worldwide support (Rimini, Singapore, Shenzhen, Moscow, Atlanta, São Bento do Sul



**500 SHIPMENTS A DAY** 



# THE STRONGEST WOOD TECHNOLOGIES ARE IN OUR DNA

#### SCM. A HERITAGE OF SKILLS IN A UNIQUE BRAND

Over 65 years of success gives SCM the centre stage in woodworking technology. This heritage results from bringing together the best know-how in machining and systems for wood-based manufacturing. SCM is present all over the world, brought to you by the widest distribution network in the industry.

65 years history

3 main production sites in Italy

**300.000** square metres of production space

20.000 machines manufactured per year

90% export

**20** foreign branches

400 agents and dealers

500 support technicians

**500** registered patents

**In SCM's DNA also strength and solidity of a great Group.** The SCM Group is a world leader, manufacturing industrial equipment and components for machining the widest range of materials.

## SCM GROUP, A HIGHLY SKILLED TEAM EXPERT IN INDUSTRIAL MACHINES AND COMPONENTS

## INDUSTRIAL MACHINERY Stand-alone machines, integrated systems and services dedicated to processing a wide range of materials. Technological components for the Group's machines and systems, for those of third-parties and the machinery industry. HITECO Les Letelmec Lescmfonderie WOODWORKING TECHNOLOGIES TECHNOLOGIES FOR PROCESSING SPINDLES AND ELECTRIC PANELS METALWORK CAST IRON

